



# WELCOME TO SHERMAN THEATRE



Photo: Kirsten McTernan

We really look forward to welcoming you to Sherman Theatre and hope that this Technical Specification Pack will help give you all the information you need for your time with us at Sherman.

Our friendly and professional Production Team have a wealth of experience and knowledge and look forward to working hard with you to ensure that your event or production is a success.

Our Welcome Pack, also available on our website, will provide you with some more information about Sherman, our facilities and the local amenities – please download this and distribute it to your company members.

In order for us to prepare for your visit and ensure everything runs smoothly please provide us with the following information at your earliest convenience or at least 4 weeks prior to your visit

- Ground plan with flying plot
- Venue specific lighting plan
- Current PRS information sheet
- Current risk assessment for the production, including method statements for the construction of any set, and its use during performance.
- Schedule outlining timings and crew requirements of anticipated calls and working sessions.
- Vehicle packing diagram including estimated weights

A list of our house stock of stage, lighting, and sound equipment is included in this handbook. Please feel free to discuss with us any further equipment you may need to hire locally, we can arrange this and recharge via the contra. Due to our busy schedule of productions there may be occasions when house equipment is unavailable or may be replaced with an equivalent, rest assured that any changes will be discussed with you to ensure your production is served.

Any electrical appliance brought into Sherman Theatre must carry a current PAT certificate.

Please ensure that this handbook is made available to your technical staff, and refer to this information when completing the Event Deal Memo.











## **OUR PRODUCTION TEAM CONTACTS AT SHERMAN**

**Head of Production and Planning** Mandy Ivory-Castile (She/Her)

mandy.ivory-castile@shermantheatre.co.uk

02920 646 989

**Technical Manager** Rachel Mortimer (She/Her)

rachel.mortimer@shermantheatre.co.uk

Company Stage Manager Kevin Smith (He/ Him)

kevin.smith@shermantheatre.co.uk

**Workshop Manager** Alasdair Head (He/ Him)

alasdair.head@shermantheatre.co.uk

02920 646 900 **Box Office/ Reception** 

## **CONTENTS**

Welcome	1
Contacts	2
Access for Loading	3
Main House Auditorium	4
Stage Dimensions	5
Orchestra Pit	6
Dressing Rooms	7
Communications	8
Infrared Access System	8
Stage Drapes	8
Access Equipment	9
Power	9
Lighting Equipment	9 - 11
Sound Equipment	12 - 13
Charges	13
Equipment	13 – 14
Important Notes	15











## **ACCESS FOR LOADING**

Access to the Main House is through a covered exterior loading bay which faces a side road off Senghennydd Road. This is large enough for a 40' articulated wagon, though the reverse in for larger vehicles is awkward due to the width of the side road.

The get in door is raised by 1.45m from the car park level. We have a moveable ramp with raised edges (length 5m, width 1m). The door measures 2.7m x 3.5m and leads to an interior loading bay with approx. 15m level access to stage. Please provide any manual handling aids required for any unusual set pieces, and ensure the appropriate number of crew are called to safely facilitate loading/unloading. Please provide us with details of your touring transport in advance so we can ensure space is allocated in or outside the loading dock.

Apologies, but there is no parking available for private cars. Please see our website (<a href="https://www.shermantheatre.co.uk/your-visit/">https://www.shermantheatre.co.uk/your-visit/</a>) for details on how to get to us by public transport or car, and for up to date information of parking deals available with local car parks.









# MAIN HOUSE AUDITORIUM

The Main House auditorium seats 452 on one raked tier.

There is a safety curtain which must be shown to an audience member once during the course of the performance (usually at house open or during the interval). The safety curtain line must be clear of any large set pieces/props which are not easily moveable.











# **STAGE DIMENSIONS**

Proscenium width	11.66m	38' 3"
Depth excluding forestage	10.64m	34' 11"
Depth of forestage	3.0m	9' 10"
Max. depth Inc. forestage	13.64m	44' 9"
Ht. of pros. Bridge	5.53m	18' 2"
Grid height	14.4m	47' 3"
Flying height	13.7m	45' 1"
Flying drift	12.95m	42' 6"
Clearance under fly floors	6.0m	19' 8"
Length of c/w bars	15.85m	52' 0"
SWL of bars	375kg evenly distributed	
Width between fly floors	17.5m	57' 5"
Wing space under fly floors - SL	1.35m	4' 5"
Wing space under fly floors - SR	5.05m	16' 7"
Forestage lowers to max.	2.1m	6' 11"













## **ORCHESTRA PIT**

The forestage lowers to 2.1m below stage level. It can also be positioned at intermediate heights. We have 4 standard set ups available:

Forestage at stage level

Forestage at row A level 400mm

Small Orchestra Pit: Semi Circle, 3500mm Centre Depth, 11650mm Width

**Large Orchestra Pit:** (Requires row A to be taken off sale) Semi Circle, 4800mm at centre depth, 11650mm width.













#### **DRESSING ROOMS**

Our dressing rooms are shared between the Main House and Studio theatres. Please discuss with the Production Team or see your Event Deal Memo to find out which dressing rooms you are allocated. Dressing rooms 1, 2 and 4 are closest to, and so usually used for, the Main House, dressing room 3 is closest to the Studio

All dressing rooms are accessible via lift (see notes below), and are furnished with a sinks, costume rail(s), storage units (one per seat), dressing tables, and lit mirrors. Showers and toilets (including accessible disabled toilet/ wet room) are available in close proximity to each dressing room, but are not for sole use of the dressing rooms.

Dressing Room	Location	Capacity	Accessibility
1	Level 1, One floor above Main House stage level	7	FROM MAIN HOUSE: Accessed via stairs or lift. Please note lift access is via FOH, and should not be used during a performance.
2	Level 1, One floor above Main House stage level	7/8	FROM MAIN HOUSE: Accessed via stairs or lift. Please note lift access is via FOH, and should not be used during a performance.
3	Close to Studio	8*	FROM STUDIO: Ground level access
4	Basement level, one floor below Main House stage level	13	FROM MAIN HOUSE: Accessed via stairs or lifts. Lift to stage level may be used during

<sup>\*</sup>Dressing Room 3 has dividing screens that can be used to split room down the middle (four seats each side) for privacy.











#### COMMUNICATIONS

Show Relay to all backstage areas

TechPro wired comms system with patch points distributed around the space

GDS prompt desk with following facilities:

Cue lights, pre-recorded front of house calls, bells, backstage calls.

The prompt desk can be located in SL or SR wing, or auditorium centre for technical rehearsals.

Backstage calls also can be made from wall panel DSL, or lighting control room.

#### **INFRARED ACCESS SYSTEM**

We have and Infrared system to provide show relay to hearing impaired customers via headset.

Audio Description can be transmitted via same system.

The Audio Description source unit is located in a central booth at the rear of the auditorium next door to the lighting control room.

## **STAGE DRAPES**

#### Legs

1 pair of 4.5m x 8m 1 pair of 4m x 7m 2 pairs of 3.5m x 7m 1 pair of 3m x 7m

#### **Borders**

2 of 15m x 3m 2 of 15m x 2.5m 1 of 15m x 2.2m

#### Miscellaneous

1 of 14m x 7m full tab 2 of 7.5m x 7m half tabs 1 of 15m x 8m cyclorama (white back projection screen) 6 of 6m x ??m masking flats

Various smaller masking flats suitable for quick change areas etc Large number of stage weights and braces

We have nine (1300mm x 6000mm) up and down soft masking legs on a tab track, on the underside of the fly floor, both sides of the stage (four SL and five SR).









## **ACCESS EQUIPMENT**

Tallescope max basket floor height 5.9m (max reach height approx 7.9m) Please note the tallescope requires two members of staff to operate in addition to the person in the basket.

12 rung Zarges Skymaster industrial combination ladder

10 rung Zarges Skymaster industrial combination ladder

Various small industrial platform step ladders (5 step, 6 step, 7 step and 10 step)

## **POWER**

Miscellaneous touring power Located USR all with RCD protection 200a Powerlocks 125a TPN Ceeform 3x 63a TPN Ceeform

# LIGHTING EQUIPMENT



Photo: Kirsten McTernan

#### **Dimming and Control**

Desk: ETC Ion Xe20, iPad remote available.

The lighting control room is situated at the rear, auditorium right.

The lighting desk may also be placed at sound control position in the auditorium.

All Dimmers are ADB Eurorack 60 Digital Dimmers

257 ways of 10amp dimmers (15a sockets, some panels also have Lectriflex 6 way multi outputs)

12 ways 20amp dimmers (32a sockets)

12 non dim outlets 10amp (15a sockets)

#### **IWBs**

We have five 14m 18 circuit IWBs, one of these has paired groups of 4 for the cyc floods, and three 8m 12 circuits IWBs. We can move which bar they are on but they cannot be derigged.









#### **Facility Panels**

There are facility panels located around the stage and auditorium which have connections for the following, in various combinations: dimmers, 5 pin DMX, cue lights, props table lights, intercoms, microphone inputs, audio tie-lines, speakon, miscellaneous power 13a sockets and sound power 13a sockets.

#### Dimmers are distributed as follows:

100	10a ways SR Flys (15a sockets and Lectriflex multis to IWBs)
20	10a ways SL Flys
20	10a patch sockets on each FOH bridge
	10a patch sockets above sound position in auditorium
5	Bridge and sound position sockets are hard patched at the side of the bridges with a total of 41 ways available
6	10a ways in each FOH slot (2 slots each side of the auditorium)
18	10a ways on stage SR, mirrored up and downstage
18	10a ways on stage SL, mirrored up and downstage
6	10a ways each side of pros arch 1.5m up wall
6	10a ways each side of pros arch near higher goalpost bar
6	10a ways each side behind the pros arch
12	10a patch sockets in Orchestra Pit, Orchestra Pit sockets are hard patched to dimmer outlets behind the pros arch
6	20a ways SR Flys
4	20a ways SL Flys (2 mirrored SR and SL)
1	20a way on stage SR, mirrored up and downstage
1	20a way on stage SL, mirrored up and downstage

#### **Lanterns and Effects**

10	ADB 2kw PC
30	ADB 1.2kw Fresnel
10	ADB 650w Fresnel
14	DS104 ADB 1.2kw Zoom Profile (15-31°)
	DW104 ADB 1.2kw Zoom Profile (15-42°)
10	(Please note the ADB 1.2kw profiles are located on the front of house bridges,
	please avoid using large numbers overhead)
8	ETC 575w Source Four Zoom profile (15-30°)
8	ETC 750w Source Four Fixed Beam profile 36°
10	ADB 650w Profile (18-38°)
18	ETC 575w Source Four Par (P60, 61, 62, 95 equivalents available)
25	PAR64 1kw Long Nose (CP60, 61, 62, 95 sizes available)
10	PAR64 1kw Short Nose Floor cans (lamps as above)
8	ADB 4 Cell/1.2kw Asymmetrical Floods flown only (2x2 unit)
	ADB 4 Cell/1.2kw Asymmetrical Floods groundrow or flown (4-in-a-row unit)
8	Due to the SWL of our flying bars only 7 of the 4 cell flood units can be flown with
	an IWB
20	ADB 1.2kw Asymmetrical Flood









# Additional items shared with the Studio, these will be allocated on a first come, first served basis:

6	Pin Spots
4	ADB 5k Fresnels
8	Single circuit 10 lamp birdie battens
2	ETC 750w Source Four Fixed Beam 50°
2	ETC Source Four lens tubes 19° (to replace 36° or 50° tubes)
2	PAR36 4way Aeros (on 1m bar)
2	PAR64 4way Aeros (loose but require IEC connection)
	Various 240v and 12v Birdies

#### Additional equipment subject to availability and weekly hire charge:

raditional equipment subject to availability and weekly fine charge.	
Unique 2 Hazer	
Jem ZR33 smoke machine	
Low smoke machine (requires ice)	
Apollo 16 frame scrollers to fit either Par64 or Source 4 par (custom scrolls can also be made at an additional charge)	
Martin Atomic 3000 DMX controllable strobe	
Robert Juliat Ivanhoe 2.5kw HMI followspot with ballast and stand (if an additional crew member is required for followspot operation this will be charged to the visiting company contra account).	








Photo: Kirsten McTernan









# **SOUND EQUIPMENT**



Photo: Kirsten McTernan

The control position is placed centrally at the rear of the auditorium.

Touring desks may be placed at this position by prior arrangement.

Straight line distance from the iron line to sound control

position 18.7m

#### **Sound Power**

Located DSR all with RCD protection 125a SPN Ceeform 2x 63a SPN Ceeform Distro from 63a to 1x 32a, 4x 16a

#### Mixer

Behringer X32 with 32x32 Audio Interface; permanently situated at sound control position.

Midas Verona 40 available with advance notice.

#### Permanent PA

We have a Duran Audio Axys self-powered system consisting of 2x T-2115 and 2x U12 flown one on each side of the prosc. 2x Duran B-07 sub woofers located in a niche either side of the prosc.

All are permanently positioned in the auditorium

We also have subject to availability

A selection of Martin W3 and JBL control 1 speakers for spot effects or foldback. EM26 speakers located around the auditorium.

#### **Sources**

Various Minidise and CD players available with advance notice.

Selection of microphones including: SHURE SM58, SM57 AKG SE 300B with CK91, 93, 98 Capsules DPA 4099 piano mics

Additional equipment subject to availability and a weekly hire charge:









Racked Qlab 4 system of Mac mini and Scarlett 18i20 soundcard with backup Sennheiser radio mic system consisting of 8 ew300 receivers with RF splitter and 2 remote aerials, 8 sk300 bodypack transmitters, black lapel mic heads, beige headset mic heads 2 E835 handheld transmitters.

## **CHARGES**

#### Pre-rig

Agreed on a show by show basis, hours will come from your contracted hours.

#### **Additional Staff**

Excess hours setting up above contracted 8 hours \$16 per hour

Time and a half after 9 hours in a day, double time rate between 11pm and 9am and all day Sundays and Bank Holidays

<u>£64</u> per minimum 4hr session per person

Sundays at double-time

Missed meal break @ £32

#### **Change of Call**

If staff are requested to work extra hours or changed hours without at least 24 hrs warning the following charge will be incurred:

Triple Time thereafter or quadruple time if already at double time rate.

#### **Get Out**

First 2 hours per person @ \$82.44 (BECTU/TMA Rate) + VAT

Per hour thereafter @ \$41.19

+ ENIC and Holiday Pay (Currently 13%)

# **EQUIPMENT**

Sennheiser Radio Mics	\$15 per channel per day \$30 per channel per week
Colour	\$5.25 per sheet
Projector	
Optoma Ultra Short Throw 4000lumens	£100 per day
Effects Equipment	
Flash Boxes (per way) per week	£6.55
2x Le Maitre Neutron XS hazer	£20 each per week
1x Unique 2 hazer	£30 per week
Smoke Fluid	£10.40 per litre




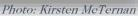






Haze Fluid	£10.40 per litre
15" Mirror Ball	\$6.55 per day
Jem ZR33 Smoke Machine	£25 per week
Piano Hire	
Upright Piano	£90.00 (inclusive of 1 x tuning)
Concert Grand	\$120.00 (inclusive of 1 x tuning)
Recording Facilities	
Studio Hire	£38.95 per session
Sound Engineer	£16 per hr.
Rehearsal Room	By arrangement with Admin
Stage Supplies	
Gaffa Tape	€7.83 per roll
PVC Tape	£1.95 per roll
5lit. black emulsion paint	\$30 per tin
5lit. Alipruf	£38.95 per tin
Black sash/sash	£1.30 per m.
Screw/Nails	\$13.50 per box
Dance Floor	
10m x 10m Harlequin black floor	\$65 total lay













## **IMPORTANT NOTES**

Please be aware that to comply with the current Electricity At Work Regulation, ALL Electrical Appliances MUST HAVE a current PORTABLE APPLIANCE TEST CERTIFICATE

The use of equipment not certified is prohibited at Sherman Theatre

We do have the facility to P.A.T. test equipment at a cost of

£4.55 per item

£10 per item for <u>remedial</u> repair (plus cost of parts)

\$4.55 per item for a re-test.

Please contact Head of Production and Planning or Senior Electrician if you have any queries.

The Sherman Theatre operates a HARD HAT POLICY

<u>Hard Hats must be worn by all persons working on the stage floor when work is being</u> carried out in the grid.

Hard hats are provided for your own protection. We would really appreciate it if you and your team used them.

#### Damage to any Equipment

The full cost of equipment repairs necessitated by misuse, rough treatment, or incorrect operation, will be charged to the visiting company, so please ask a relevant member of staff if in doubt.

#### **Scenery and Props**

All scenery, props and drapery must comply with current theatrical fire policies and be constructed from fire proof materials, or made inherently fire proof. Sherman Theatre reserves the right to perform checks on any scenery prior to performance.

Sherman Theatre cannot be responsible for any loss incurred either artistic or monetary by failure to comply with its safety regulations and building policies. Visiting companies are responsible for ensuring that their staff visiting Sherman Theatre are made aware of these policies.





